

How to take Online Education for Gender Equality and Human Rights





➢ Go online to : https://genderedu.cau.ac.kr/

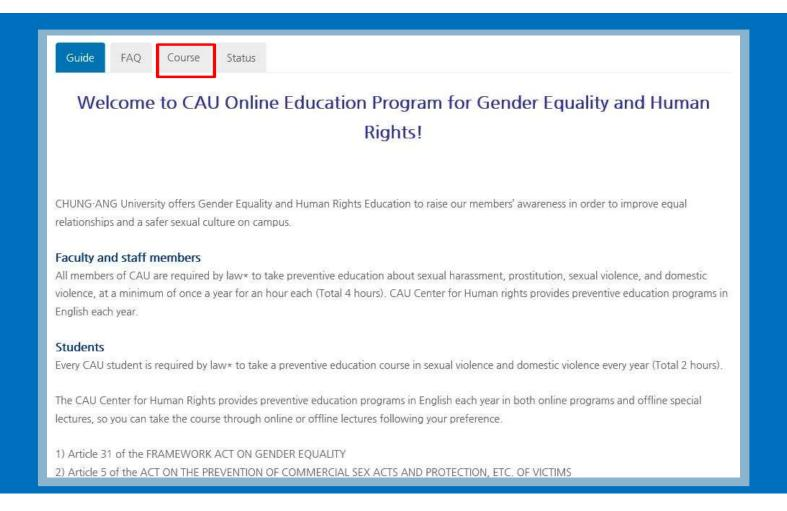
'Google Chorme' is recommended

1. Click on the 'English' tap to change the language.



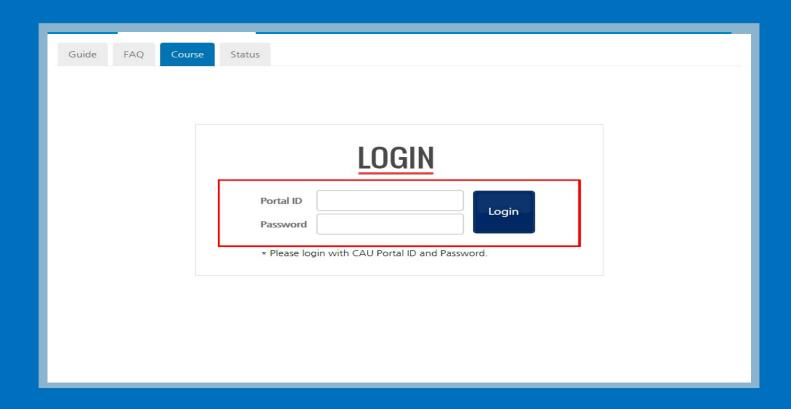


2. Click on the 'Course' tap.





3. Log in with your CAU Portal ID





4. Choose a course you would like to take. Click on the 'Play' button and the video clip will begin.

Title of Lecture	Completion Status	Play
exual Violence Prevention Training (2min 3sec)	Not taken	▶ Play
There Is No Victim!' (9min 40sec)	Not taken	▶ Play
s a University a Safe Place for Everyone?' (5min 54sec)	Not taken	▶ Play
For a World Where Everyone is Equal' (13min 40sec)	Not taken	▶ Play
A University for All of Us' (2min 28sec)	Not taken	▶ Play
How to Respond When an Incident Occurs (For Students)' (9min 43sec)	Not taken	▶ Play
EST	Not completed	O TEST



5. After you have watched all the video clips on the list for the course, you can take the **test** to finish the course.

Title of Lecture	Completion Status	Play
Sexual Violence Prevention Training (2min 3sec)	Taken (2024.04.01)	▶ Replay
There Is No Victim!' (9min 40sec)	Taken (2024.04.01)	▶ Replay
s a University a Safe Place for Everyone?' (5min 54sec)	Taken (2024.04.01)	▶ Replay
For a World Where Everyone is Equal' (13min 40sec)	Taken (2024.04.01)	▶ Replay
A University for All of Us' (2min 28sec)	Taken (2024.04.01)	▶ Replay
How to Respond When an Incident Occurs (For Students)' (9min 43sec)	Taken (2024.04.01)	▶ Replay
EST	Not completed	O TEST

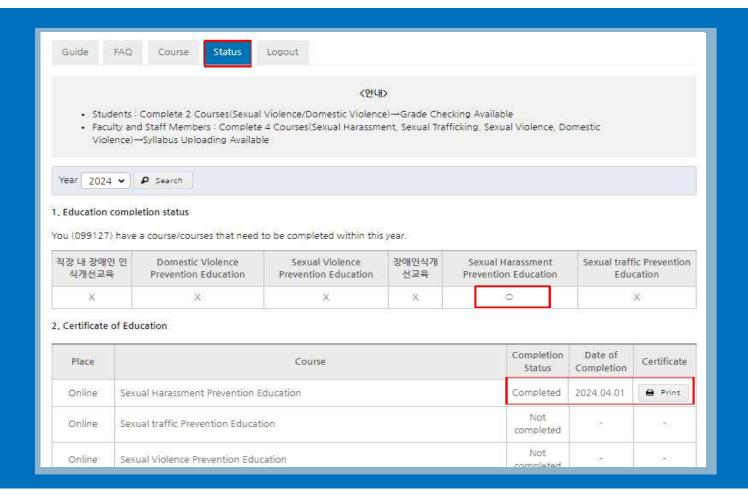


6. If you pass the **test**, you have **completed** the course.

Title of Lecture	Completion Status	Play
Sexual Violence Prevention Training (2min 3sec)	Taken (2024.04.01)	▶ Replay
'There Is No Victim!' (9min 40sec)	Taken (2024.04.01)	▶ Replay
'Is a University a Safe Place for Everyone?' (5min 54sec)	Taken (2024.04.01)	▶ Replay
For a World Where Everyone is Equal' (13min 40sec)	Taken (2024.04.01)	▶ Replay
'A University for All of Us' (2min 28sec)	Taken (2024.04.01)	▶ Replay
'How to Respond When an Incident Occurs (For Students)' (9min 43sec)	Taken (2024.04.01)	▶ Replay
TEST	Completed	



7. You can check your status of each course on the 'Status' menu. You can also print out your certificate here.





- > How to take the course on mobile
 - ① Download '중앙더하기'(name of the app)
 - 2 Log in with your CAU portal ID
 - ③ Click the '온라인폭력예방교육' Icon on the '주요서비스' tab







Q. If you are unable to play media

- A1. Please try again with the Chrome Browser
- A2. Take the course on mobile.
- A3. Please check the completion message before you finish the video clip. Otherwise the course completion process will not be completed.

Q. If you have more than one status as a member of CAU

After completing the course, please send your name and ID number (student number) via email. We will process it after confirming it. Human Rights Center email: chr119@cau.ac.kr

Q. If you have completed this course at another institution

Please get issued the certificate of completion from the institution you have completed the course. Send it with your CAU ID number via email.

We will process it after confirming it. Human Rights Center email: chr119@cau.ac.kr

Q. In the event of other errors

Please send us email with the error symptom, your name, your school ID number and contact information.

Human Rights Center email: chr119@cau.ac.kr